

Cargo Portal User Guide

Ver. 3.0e





Contents

1	System Summary Machine Configuration, Browser/Mobile Spec
2	Join Us & Profile ID Registration, Profile setting, Adding Sub ID 4P
3	Schedule Search Daily Schedule Search
4	Booking Single/Multi Booking, Spot Rate, Booking Template 12P
5	e-AWB Sending FWB/FHL, Sending Multiple FHL 24P
6	MAWB Tracking Master AWB Tracking, Subscribe Notification
7	My Cargo Performance/Allotment Plot, My Bookings





1. System Summary

• Machine Configuration

Item	Recommended Specification	Required/basic specification
Monitor	1366X768 or Higher	Larger than 992 px
Software Needed	MS Excel, PDF Viewer (download related form and view PDF)	MS Excel, PDF Viewer (download related form and view PDF)

• Web Browser Specification

Browser	Recommended Versions	Unsupported version
Explorer	Internet Explorer 11 & Edge	Internet Explorer 10 and below
Chrome	Google Chrome 40 and later	Google Chrome 39 and below
Safari	Safari 8 and later	Safari 7 and below
Firefox	Mozilla Firefox 35 and later	Mozilla Firefox 34 and below

• Mobile Platform Specification

Mobile Platform	Recommended Versions	Unsupported version
Android	Android 5.0 and later	Android 4.0 and below
iPhone	Apple iOS 8.0 and later	Apple iOS 8.0 and below





2. Join Us & Profile(ID Registration)

• Click Join Us button to self-register.

\$							×
	User ID		Password			Login	
	Not a Korean Air Cargo mem Join Us	ber yet?	Forgot you Find Pas	ur password? sword			
	PERFECT HARMOT	NY .		e-CSP Products	M 7497	Korea z Engli	
	Cargo Booking	Schedule	Tracking			Operations	Acco
,					Track ship		
1	2345678901	KE	PORTALUSER			Use	
	I want to join as Freight Forwarder ent Code *	User	ID *		l Ir	ndivi	dual
1	2345678901	KE	PORTALUSER			llca	r
Ema	ail *	Preff	ered Language *				
e	mail@koreanair.com	En	glish	~	Your bes	st service are alv	ays with you
③ an pri ④ thid ap pr S fol Prive Prive L tel - F co	otection of e-commerce. In the event of amending provisions, Ko d date of application, along with current ior to the date of application through on Revised provisions shall be applicable to e revised provisions do not violate relater plication of the revised provisions during ovisions. Items which are not described in these p llow laws on consumer protection of e-co Yes I agree the Terms of Membership racy Policy Collecting "PII" rean Air may ask Homepage members to Jser ID, password, IATA code or Account lephone number II. Additional ID Regional staff's e-mail address, whether o mpany address (location), name After logging in with main ID, additional	provisions, on the e day before the users registered d laws. However, its notification p porovisions and the <u>porovisions and the</u> <u>porovide PII for</u> code, representa or not member w	e initial page beginning date of application. I as members before the to users who clearly not beriod, Korean Air shall a e interpretation of these acreculation of provisions member management. ative or personal e-mail a ill receive e-mail notice, a	seven (7) days revision as far as lified refusal of the pply the original provisions will consumer			
	Yes I agree the Privacy Policy Please confirm that you have read and agr			vacy Policy.			
_	Lwish to receive Korean Air Cargo's Event						
		-	-				
	egister						

• After entering the necessary fields, click **Register** button. Your application will be completed and the notice will be sent to your email.





2. Join Us & Profile(ID Registration)

Hi KEPORTALU Welcome to Kor	KORFAN AII JSER, rean Air Cargo Portal. enter into the portal is o Set Par		•	KE admi After ac you will Passwo	tration is n in for activa tivation by receive Se r d email by ed email ac	ation. KE admin, t /	
KOREAN ALL	R CARGO	e-CSP Schedule	Products Services Tool	s Vi	e-AWB	1 한국어 🤵 KEF Operations	PORTALUSER - Q
SEOUL INTL C	ARGO SALES OFFICE				Track shipments	18	Track
You have just us	ed your one-time login li	nk. It is no longer n	ecessary to use this link to	log i	n. Please change y	your password.	
Set Password							
User ID *			Passwor	rd G	uidelines:		
KEPORTALUSER	3		Password	must	ti		
New Password *					num 8 characters Il/special letter(s).	in length or more co	ntaining number,
Re-enter Password *					e or more alphab		
APPENDE POSSIONOLO					same as the User	r ID. ical or consecutive nu	merals/letters
Proceed					n a complete tele;		and the second pro-

- Set Password screen is displayed in which the details should be entered.
- Enter your new password and click **Proceed** Button.

X Notice

- Only one ID can be registered for each agent code.
- Set Password email is valid only for 24 hours. If you didn't set password within 24 hours, please use Find Password button after activation.





3. Join Us & Profile(Profile setting)

K	SREAN AL	R CARGO 🤴	e-CSP Product	ts Services Tools Vie	etnam * <u>English</u> 한국	어 🤦 KEPORTALI	USER - Q
	Product N	avigator	Booking	e-J	AWB	Profile	
	And the second second			110		Change Passw	ord
						My Car <u>ç</u> o	
			VI	REAN AIR	CARCO V	Manage User	
				REAN, AIR	CARGO. I) Log out	DABL
				S A	TEMP		
	KOREAN 2	AIR CARGO	e-CSP	Products Services To	ools Korea <u>Englisl</u>	<u>1</u> 한국어 🤦 KE	PORTALUSER - Q
	My Cargo	Booking	Schedule	Tracking	e-AWB	Operations	Accounting
	SEOUL IN	ITL CARGO SALES OFF	ICE		Track shipments	181	Track
	Profile						
	0	2	3		4		
Tra	User Avathar U	ser ID *	Name *		Email *		eferred Language
		KEPORTALUSER	KEPORTAL		seybaek+selcnt@gr		Korean 🗸 🗸
	6 Origin		Destination 🔞	Email for No	tification 🔞	8 Start Function*?	
						Landing Page	~
						Change Password	Save Cancel

1. Click **Profile** link in the My Account section of global navigation menu screen.

2. Enter your new password and click **Proceed** Button.

- ① User Avatar: Able to select various images from the given list.
- ② User ID: Registered User ID of the agent.
- ③ Name: Name of the agent.
- ④ E-mail: Unique e-mail ID for password setting
- ⑤ Preferred Language: Basic language setting English/Korean.
- 6 Origin & Destination : Default Origin & Destination on Booking list of My Cargo
- E-mail for Notification: Default e-mail for notification, maximum 5 emails can be registered.
- 8 Start Function: First page to be displayed upon login.





2. Join Us & Profile(Adding Sub ID)

Product Navigator		Booking		e-AWB		Profile Change Passwo My Cargo	rd
K9REAN AIR	CARGO 🍕	e-(CSP Products S	3	ARGO. YO LOO Korea * English		DABL TNE
My Cargo	Booking	Schedule	e Trac	king	e-AWB	Operations	Account
Manage User	RGO SALES OFFIC	Telephone			Track shipments		Add New Use
Company Name SEOUL INTL CAR OFFICE	GO SALES	relephone					
SEOUL INTL CAR	GO SALES	Email	Privilege Level	Language	Start Function	Rate	Activate

- 1. Click **Manage User** in the My Account section of global navigation menu screen.
- 2. The Supervisor agent has the superior privilege to manage sub ID. There are 3 more type of privileges for Sub ID.

Privilege	Description
Supervisor	The superior privilege to add other agent users and assign privileges such as Accounting, Booking etc. It has access to all functionalities of cargo portal. Only 1 Supervisor ID can be created for 1 forwarder code
Accounting	Accessible to accounting/Operation/Booking
Operation	Accessible to Operation(e-AWB)/Booking
Booking	Accessible to Booking





2. Join Us & Profile(Adding Sub ID)

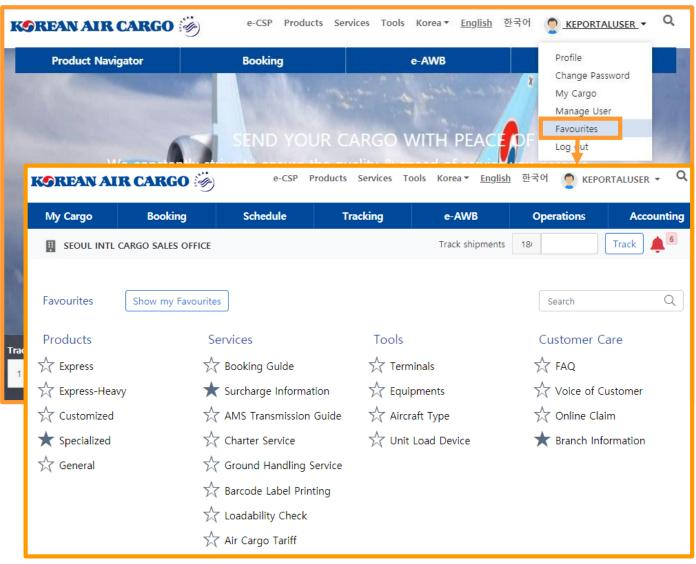
K	OREAN AIF	R CARGO 🦉	e-CS	P Products	Services	Tools	Korea 🔻	<u>English</u>	한국어	2 KEP	ORTALUSE	_{R +} Q
	My Cargo	Booking	Schedule	Tr	acking		e-AWB		Opera	tions	Acc	ounting
	SEOUL INTL C	ARGO SALES OFFIC	E				Track ship	ments	18)		Track	4 6
	Manage User											
	Company Name SEOUL INTL CAR OFFICE		Telephone								Add Ne	ew User
	User ID	Name	Email	Privilege Level	Langua	age	Start Fu	unction	Rate		Activate	
	PORTALSUB001	[ENCRYPTED]	test@test.com	Booking	English	ı	Bookin	g	Display	Hide	Send /	1ail
Add	New User								X		lpdate	Cancel
Use	r ID*	N	ame * 2		Email *	3					patte	
Pref	fered Language * 4	si	tart Function * 5		Privileg	e Level *	6		_			
-	Select -	~	- Select -	\sim	- Se	lect -			<u> </u>			
	e Display * 7 Iisplay⊖Hide											
							Cance	el Ad	đ			

- 1. The **Manage User** menu is available for a Supervisor agent only. When a Supervisor logs in, the Supervisor can view/add/delete/update details of other users(under the same Agent code).
- 2. Click Add New User button to add new sub ID.
 - ① User ID: Unique ID for Sub user (Capital Letter only)
 - ② Name: Name of the Sub ID
 - ③ Email: Unique e-mail ID for password setting
 - ④ Preferred Language: Basic language setting English/Korean.
 - (5) Start Function: First page to be displayed upon login
 - 6 Privilege Level: Able to select Booking/Operation/Accounting
 - Rate Display: Able to set whether to display or hide the rate on booking summary screen

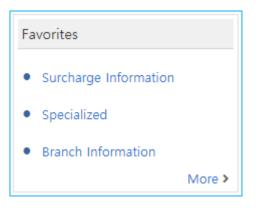




2. Join Us & Profile(Favourites)




- 1. Click Favourites link in the My Account section of global navigation menu screen.
- 2. The menu which selected on the Favorites page is displayed on the widget of **My Cargo** screen as below.







3. Schedule Search



- 1. Click search after input origin, destination, departure date. You can also select daily and weekly schedule search.
- 2. Schedule will be shown when click search button.
- 3. You can navigate to flight operation status by click flight operation status button

KOREAN AI	R CARGO 🤴	e-CSP Pro	oducts Services Too	ols Korea▼ <u>English</u>	한국어 🥊 KEPOI	RTALUSER - Q
My Cargo	Booking	<u>Schedule</u>	Tracking	e-AWB	Operations	Accounting
SEOUL INTL	CARGO SALES OFFICE	Daily Schedule		Track shipments	18	Track 🛕 6
Daily Schedule	e	Weekly Schedule	e			
Origin [*]	De	Flight Operation	Status Departure Da	ate*	Arrival Date	
	•		DD Mmn	i YYYY 📋	DD Mmm YYYY	i
					Advanced Se	earch Search

4. Also, you can access to schedule search through functional menu bar on the top page





3. Schedule search

Μ	ly Cargo	Booking	Schedule	Tra	cking		e-AWB	Oper	ations	Acc	ounting
Ņ	SEOUL INT	TL CARGO SALES OFFICE					Track shipments	180		Track	4 6
	Daily Scl	hedule									
	Origin*		Destination*		Departure Da	ate*		Arrival Date			
	ICN	× •		× •	29 Jan 20		i	DD Mmr	n YYYY		
								2 Adv	anced Searcl	n Sea	rch
								1	unceu seare.		
	K Previo				l to DEN					Ne	ext >
	Sort by: E				I TO DEIN					INE	ext 🖊
	Flight No.		Origin		Destina	tion 5	Express	Premium	General	1	
	KE 6622 P	KE 4683 T	ICN 0	→ ● 61:00hrs	o 30 Jan 2019 2	DEN 2:00	Book	∱ Book	Book	Deta	ails 🗸
	KE 6622 P	KE 4683T T	ICN 0	→ ● 61:00hrs	o 30 Jan 2019 2	DEN 2:00	经Book	& Book	Book	Deta	
	KE 6622 74H Passe	enger	ICN 0	₩ 18:00hrs	o 29 Jan 2019 (LAX 2:00	经	杂	÷		
	KE 4683T RFS Truck	¢	LAX • 29 Jan 2019 23:00	22:00hrs	o 30 Jan 2019 2	DEN 2:00					
0	Drigin*		Destination*		Departure Da	ite*		Arrival Date	9		
	ICN	× -	DEN	× -	29 Jan 20	19	i	DD Mm	im YYYY		
F	light No.		Flight Type								
	KE F	light Number (e.g. 001)	Both	~							
			Both Passenger						Basic Sear	ch Se	arch
			Freighter								

- 1. Click search button after input origin, destination, departure date.
- 2. You can search by flight number or flight type.
- 3. Result will be displayed
- 4. You can find flight details by clicking detail button
- 5. You can check the flight availability by flight icon which displayed by different color
 - * Only displayed for log-in user
- You can navigate to booking screen by clicking flight icon, selected information - flight number, date, product -will be stored automatically.





4. Booking (input page)

KOREAN AI	R CARGO 🥳)	e-CSP	Products	Services	Tools	Korea 🔻	<u>English</u>	한국어	🤶 КЕР	ORTALUSER 🔻	Q
My Cargo	1 Booking	Sch	nedule		Tracking		e-AW	В	Оре	rations	Accou	nting
SEOUL INTL	CARGO SALES OFFICE	E					Track sh	ipments	18		Track	6
Single Booking AWB No.* 2 180	Validate/Ger	nerate	3								g Templates ng Template	Ŧ
Origin* 4		-	Destination ³	ŧ			•	Unique Re	eference Nu	mber		
Commodity*5	Shi	pment Descri	iption*				Special Handli	ing Code (S	CC)*	- Pre	oduct*6	•
Pieces* 7	Weight*	kg	Volume We	ight k	Volume	8	mc					

- 1. Click booking from functional menu bar on the top screen
- 2. Clicking Validation/Generate button after input MAWB number, input field will be activated.
- 3. MAWB number will be auto generated when you click Validation/Generate button without MAWB number
- 4. Input origin and destination.
- 5. Commodity description and SCC will be filled with associated value and you can manually input commodity description if needed.
- You can select applicable product to SCC. For example, GEN is the proper product when using consol shipment. (Product is mandatory filed)
- 7. Input piece, weight and volume
- 8. Unit of volume is "cu mc", volume will be automatically calculated by volume.





4. Booking (input page)

My Cargo	Booking	Schedule	Tracking	e-AWB	Operations	Accounting
SEOUL INTL C	ARGO SALES OFFIC	E		Track shipments	18	Track
Select Flights	1 Departure Date*	Departure Airport*	Arrival Airport*	Pieces*	Weight* Volum	2 Search Flights
	DD Mmm YYY		•	• [kg	mc - +
Dimension cm Sl.No. Length 1 Loadability Check	3 Width He	ight Pieces	Rem	arks 4	Save as Template	5 View Stimmary
Search Flights						×
Origin*	C	Destination*	Departur	re Date*	Arrival Date	
ICN	× •	CAN	× 🔻 27 Ja	n 2019	DD Mmm YYYY	
					Advanced Se	earch Search
Previous			ICN to CAN	N		Next >
Sort by: <u>Earliest</u> Flight No.	Quickest Origin		Destination	Express Premium	General	
KE 0865 P 333 Passenger		019 08:55 04:10hrs	o CAN 27 Jan 2019 12:05		÷.	
KE 0319 F 77X Freighter	ICN 27 Jan 20	0 3:55hrs	o CAN 28 Jan 2019 02:30		£.	
					Cance	Add Flights

- 1. Input flight number, departure date, departure airport, arrival airport.
- 2. You can select flight by using flight search button. Selected information will be filled.
- Input dimension of each piece of the shipment.
 Volume will be calculated by dimension when move to next step, also volume can be amended manually if needed.
- 4. Input remark information.
- 5. Please move to next step by click view summary if all the information inputted properly.





4. Booking (Temp control and live animal)

Commodity*	Shipment Description*	1 Special Handling Code (SCC)*	Product*
FRSALMON	X 💌 FRESH SALMON	× PES × •	FR2 X 💌
Pieces* Weig	ht* Volume Weight	2 Volume 3	
Temperature controlled g	joods		
Minimum Temperature	Maximum Temperature		
-3C	-10	Remarks	
		Min Temp : -3C, Max Temp : -1C	

- 1. Temperature information field will be displayed when using SCC which need temperature control
- 2. Inputted information will be stored on remark section after saving
- 3. You can modify in remark section itself if needed
- 4. Temperature information field will be removed when delete associated SCC.

Commodity*		Shipment Desc	cription*		1 Special Handling Code (SC	CC)*	Product*	
LVDOG	× •	LIVE DOG			× AVI	× •	AV1	× •
Pieces*	Weight*	kg	Volume Weight	kg Volume	mc			
Live animal details								2
Type DOG		eed JINDO		Number of Heads	s Weight 50	Date of Birth		-+
			Remarks		No. of heads : 2, WT : 50 k <u>c</u>	ј, DOB : 01 Sep 2	018	

- 1. Live animal information field will be displayed when using SCC which need live animal information
- 2. Inputted information will be stored on remark section after saving
- 3. You can modify in remark section itself if needed
- 4. Live animal information field will be removed when delete associated SCC.





4. Booking (Dangerous Goods)

Commodity*		Shipment Desc	ription*		1	Special Handl	ing Code (SCC) ⁴	t	Product*	
FLAMLIQ	× •	FLAMMAB	LE LIQUID			× RFL		× •		•
Pieces*	Weight*		Volume Weight		Volume					
5	100	kg		kg		mc				
Capture Dangerous (Goods Deta	ails*								
	PSN* 3		4 5		Class/Div 6	PG 7	PI 8	No.of Pkg	Net Qty/Pkg	Unit
1866 Q	Resin solut	tion × 🔻	🔲 CAO 📄 Radio A	Active	3	I	× •	5	50	L × •
Subrisk1	Subrisk2		Subrisk3		Special Handling	g Code (SCC)				
					RFL				- +	10
			7							
	PSN*									
	Resin soluti	on 🛛 🛪 🔺								
	Resin soluti	ion								
	Resin soluti	ion								
	Resin soluti	ion								

- 1. DG information field will be displayed when using SCC which need DG information.
- 2. Click **Search** button after inputting UNID.
- 3. Click \bigtriangledown and select PSN
- 4. Check **CAO** if shipment must be loaded on cargo aircraft only
- 5. Check box **Radio Active** will be checked automatically when select PSN associated with radio active material
- 6. Associated Class/Div information will be filled automatically
- 7. Associated PG will be filled automatically, you can also proceed without PG information if not needed.
- 8. Associated PI will be suggested, you can select proper PI
- 9. Input other information (No of Pkg, Net Qty/Pkg, Unit, Subrisk1,2,3) if needed.
- 10. Enable to add/delete the field by using + , button
- 11. Detailed information input filed will be removed when delete associated SCC





4. Booking (Booking Summary)

My Cargo	Book	ing	Schedule	Tra	icking	e-A\	VB	Оре	rations		A	ccounting
SEOUL INTL CARGO	O SALES OFFIC	E				Tra	ck shipments	180			Track	4 3
Booking Sumr	mary											
Shipment Details	s 1			Flight Deta	ails 🙎							
Master AWB Number 180 32121246	r	Origin - Dest ICN - HAN		Flight No.	ORGN - DEST	Departure		rival Date			Volume	Status
Commodity CONSOL		Shipment De CONSOLID		KE 0679	ICN - HAN	31 Jan 2019	18:40 31 Ja	n 2019 21:40	10	1000 kg		
scc GEN		Product GEN										
Pieces 10	Weight 1000 kg	Volume 6 mc	Volume Weight 1000.00 kg									
Rate and Charge	es 3					Spot Rate	4					
Rate Freight Charge Other Charges	KRW	RW 1,200 1,200,000 V 540,000	Chargeable We Capacity 1	-	1000 kg	Spot Rate	s	tatus Spot Rate St	tatus			5
Total Charge	KRW	1,740,000				Min. chargable	weight(Kg)*	M	ax. chargat		Accept (Kg)*	Reject
						900			1100			
Subscribe Notific	cation 5											
Select Notification In	stances		Email(s)				Mobile					
			Add multiple em be added	ails separated by	y comma(,)Maximun	n 5 e-mail can	+82 Number forma	t Eg: 012345678	390	J	6	7
									V	iew Deta		ooking

- 1. Shipment information is displayed in Shipment Details section.
 - ① Volume weight is updated according to cargo dimension.
- 2. Shipment itinerary is displayed in **Flight Details** section.
 - ① Booking status by flight will be updated after clicking **Booking** button.
- 3. Rate and Charges are displayed based on the input details.
 - ① Applied Rate and Charges, Chargeable Weight are displayed.
 - ② Allotment is automatically applied according to the conditions. Able to select **Non Allotment** if needed.
- 4. Able to enter a new request rate at **Spot Rate** section.
- 5. You can set to **Subscribe Notification** for each milestones.
 - ① Select milestones and enter Emails or Mobile number for notification.
 - ② Up to 5 emails can be entered. Only Korea Mobile No. are supportable.
- 6. Click the View Details button to navigate to initial input screen.
- 7. Click the **Booking** button to submit after checking all details.





4. Booking (Spot Rate Request)

Spot Rate Request

Shipment Detail	s			Flight Deta	ils						
Master AWB Numbe	r	Origin - Destination ICN - HAN		Flight No.	ORGN - DEST	Departure Da			Weight V	olume	Status
Commodity CONSOL		Shipment Descriptio		KE 0679	ICN - HAN	31 Jan 2019 1	8:40 31 Jan 2019 21	:40 10	1000 kg		
scc GEN		Product GEN									
Pieces 10	Weight 1000 kg	Volume 6 mc	Volume Weight 1000.00 kg								
Rate and Charge	es					Spot Rate					
Rate Freight Charge Other Charges	KRW 1,2	/ 1,200 :00,000 :40,000	Chargeable We Capacity T		1000 kg	Spot Rate Status KRW 1150 Spot Rate Status					5
Total Charge	KRW 1,7									ept l	Reject
						Min. chargable w	eight(Kg)*	Max. charga	able weight(Kg)*	
						900		1100			
Subscribe Notifi	cation							~~~			
Select Notification Instances Email(s)							tobile +82				
				ails separated by	comma(,)Maximun		umber format Eg: 01234	567890			
									/iew Details	Bc	ooking
Booking Sum	mary										
Shipment Detail	s			Flight Deta	ils						3
Master AWB Numbe	r	Origin - Destination		Flight No.	ORGN - DEST	Departure Da	ate Arrival Date	Pieces	Weight Vo	olume	Status
180 32121246 Commodity		ICN - HAN Shipment Descriptio	n	KE 0679	ICN - HAN	31 Jan 2019 1	8:40 31 Jan 2019 21	:40 10	1000 kg (6 mc	
CONSOL		CONSOLIDATIO	N								
SCC GEN		Product GEN									
Pieces	Weight	Volume	Volume Weight								
10	1000 kg	6 mc	1000.00 kg								
Rate and Charge	es 2					Spot Rate					
		-	7			Spot Rate	Status				5
						KRW 1150	Processi	ng			5
							1.1.00 51			ept f	Reject
Shot rate under processing					Min. chargable w	eignt(Kg)*	Max. charga	able weight(Kg)=		
Spot rate under processing											

- 1. Enter the spot rate and click **Booking** Button.
- 2. Rate and Charges and Spot Rate will be changed as Processing.
- 3. Booking status in Flight details will be confirmed or Queued
- 4. Thereafter, KE will verify/cancel the requested rate or reoffer a new rate.





4. Booking (Verify/Cancel by KE)

Verify or Cancel the requested rate by KE

Shipment De	etails			Flight Det	ails						2
Master AWB Nu 180 3212124		Origin - Destin ICN - HAN	ation	Flight No.	ORGN - DEST	Departure Date	Arrival Date	Pieces	Weight	Volume	Status
Commodity CONSOL	.0	Shipment Desc CONSOLIDA		KE 0679	ICN - HAN	31 Jan 2019 18:40	31 Jan 2019 21:40	10	1000 kg	6 mc	0
SCC GEN		Product GEN									
Pieces 10	Weight 1000 kg	Volume 6 mc	Volume Weight 1000.00 kg								
Rate and Ch	arges 1					Spot Rate					
Rate Freight Charg Other Charge	je KRW	RW 1,150 1,150,000 V 540,000	Chargeable W Capacity		10 1 Allotment	Spot Rate KRW 1150	Status Accepted				5
Total Charge	KRW	1,690,000								Accept	Reject
					3	Min. chargable weight	(Kg)* M	ax. charga 1100	able weight	(Kg)*	

- 1. Status will be changed to **Accepted** when Korean air accept your request, also accepted rate will be applied in "rate and charges" section
- 2. 'Confirmed' or 'Queued' status will be shown in flight details
- 3. Accepted spot rate will be detached when chargeable weight go out of allowable range.

Rate and Charges	i		4	Spot Rate	
Rate Freight Charge Other Charges	KRW 1,200 KRW 1,200,000 KRW 540,000	Chargeable Weight Capacity Type	1000 kg Non Allotment	Spot Rate Status KRW 1150 Not Accepted	5
Total Charge	KRW 1,740,000			Accept Rej Min. chargable weight(Kg)* Max. chargable weight(Kg)* 900 1100	ject

4. Status will be changed to **Not Accepted** when your request has been denied by Korean Air, most applicable rate will be applied.

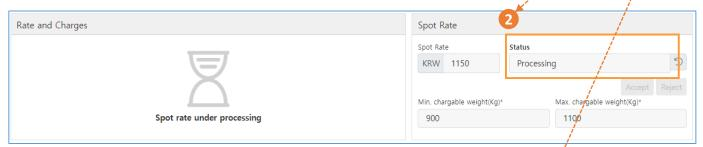




4. Booking (Reoffer by KE)

> New rate reoffered by KE

Shipment De	tails			Flight De	tails						
Master AWB Nu 180 5062602		Origin - Destinat ICN - HAN	tion	Flight No.	ORGN - DEST	Departure Date	Arrival Date	Pieces	Weight	Volume	Status
Commodity CONSOL	CONSOLIDATION			KE 0679	ICN - HAN	31 Jan 2019 18:40	31 Jan 2019 21:40	10	1000 kg	6 mc	
SCC GEN		Product GEN									
Pieces 10	Weight 1000 kg	Volume 6 mc	Volume Weight 1000.00 kg								
Rate and Cha	arges					Spot Rate					
Rate and Charges						Spot Rate KRW 1150 Min. chargable w	Status Reoffe			ccept R	eject
		Spot rate unde	r processing			900		110	0		f
			r processing d to Reof					110	0		/



2. You can click 'Accept' button if you satisfied with stated rate, **Processing** status will be displayed once again before final verification.

Rate and Charges	Spot Rate	3		
11	Spot Rate	Status		
I	KRW 1150	Cancelled		Ð
\square	Min. chargable weigh	t(Kg)*	Accept Max. chargable weight(Reject Kg)*
Spot rate under processing	900		1100	

Click **Reject** if you are not satisfied with reoffered rate.
 In this case, status will be changed to **Cancelled**, and most applicable rate will be applied.





4. Booking (Save Templates)

My Cargo	Booking	Schedule	Tracking	e-AWB	Operations	Accounting
SEOUL INTL CARGO	SALES OFFICE			Track shipment	is 180	Track
Single Booking AWB No.* 180 50626004		ienerate			Load from Booking Templ Search Booking Tem	
Origin*		Destination*		Unique Ref	erence Number	
Commodity*	× •	Shipment Description*		Special Handling Code (SCC)* Product*	× •
Pieces*	Weight*	Volume Weight	Volume	Save Temp	•	×
Select Flights				Template Nar		
Flight No.*	Departure Date*	Departure Airport*	Arrival Airport*	Pieces Description*	IPLATE	<i>i</i>
Dimension cm			Remark	<s< td=""><td></td><td></td></s<>		
SI.No. Length 1 100	Width 100	Height Pieces	-+	L TEST	Cancel Sa	ve Template
Loadability Check			View All	1	Save as Template	View Summary

1. Click **Save as template** button after input all the necessary information ※ Saved information: Origin/Destination, Commodity, Description, SCC,

Product, Flight number(except Departure Date), Dimension, Remarks

2. Click **Save Template** button after fill in template name and description.

My Cargo	Booking	Sche	dule	Tracking	e-AV	VВ	Operations	Accounting
SEOUL INTL CAI	RGO SALES OFFICE				Track	c shipments	180	Track
Single Booki	ing							
AWB No.*							Load from Booking Ten	nplates List Templates
180 50626	004 Validate/G	enerate					ICN LAX REGULAR	× 🔺
							LAX ELEC	A
Origin*		C	Destination*			Unique Reference	ICN to LAX 1	
ICN		× •	LAX		× •		ICN LAX REGULAR	
Commodity*	S	hipment Descrip	tion*		Special Handlin	g Code (SCC)*	LAX COTTON	
COTTON	× •	COTTON			× GEN		ICNLAX	
								•

3. You can use **Load from Booking Templates** after validate MAWB among saved template





4. Booking (Booking Update)

My Cargo	Booking	Schedule	Tracking	e-AWB	Operations	Accounting
SEOUL INTL CA	RGO SALES OFFICE			Track shipments	180	Track
Single Book	ing					
AWB No.*					Load from Booking Templat	es List Templates
180 50620	5004 Validate/Ge	enerate			Search Booking Temp	late 🔻
1 ppu+ N	ANN/P numb	ar and Click	Validate bu	ttop		

1. Input MAWB number and Click Validate button.

Booking already exists. Do you want to update the booking? No Yes 3 4	2. Click Yes for a booking update, Click No to view only.
4	
Single Booking AW8 No.* 180 50625971 Validate/Generate	Load from Booking Templates List Templates Search Booking Template +
Crigin* Destination* ICN × * PVG Commodity* Shipment Description*	Unique Reference Number
	GEN X *
Pieces* Veight* Volume Veight Volume 10 1000 kg 6 6	mc parture Date Arrival Date Pieces Weight Volume Statu Search Flights an 2019 02:10 24 Jan 2019 03:15 10 1000 kg 6 mc
Flight No.* Departure Date* Departure Airport* Arrival Airport* KE 0249 24 Jan 2019 ICN X < V	Pieces* Weight* Volume × * 10 1000 kg 6 mc +
Dimension on Rem	arks Rate
SI.No. Length Width Height Pieces 1 Loadability Check View All	ate Status Spot Rate Status Spot Rate Status Solution Save as Template View Summary urgable weight(Sg)* Max.chargable weight(Sg)*
	Save as Template View Summary argable weight(Kg)* Max chargable weight(Kg)* Max chargable weight(Kg)* 1100
Subscribe Notification Select Notification Instances	Email(s) Mobile Add multiple emails separated by comma(,)Maximum 5 e-mail can be added Number format Eg. 01234567890
	View Details Cancel Booking Booking

- 3. When No is selected
- ① All input fields and buttons are inactivated, except **View summary** button.
- ② Able to check all input values and booking status.
- 4. When Yes is selected
- 1 All input fields and buttons are activated.
- ② Able to Update the booking, Request a new spot rate, Accept/Reject for the reoffer. When clicking the **Booking** button, new booking status will be validated and displayed.





4. Booking (Multiple Booking)

My Cargo	Booking	Schedule	Tracking	e-AWB	Operations	Accounting
SEOUL INTL	Booking Guide			Track shipments	18	Track
Multiple Book	Quick Booking					
AWB No. *	Single Booking		ight* Volume Com	modity* Shipment D	escription* SCC*	Product*
180	Multiple Booking			•		Erase
Search Flights	Booking List	Date 🗰 De	eparture Arrival Air	Pieces We	eight Volume	- + More ~
180	✓ 2			·		Copy Erase
Search Flights	KE Flight No Flight	ght Date 🛗 De	eparture Arrival Air	Pieces We	eight Volume	- + More ^
Dimension 。	m		Remarks	5		
Sl.No. Length	Width Heigh	nt Pieces				
1 Length	Width Height	Pieces	- +			4
Loadability Check	k		View All Subscrib	e Notification		
			Select Notifi	cation Instances		
						-
			Email(s) <i>Maxi</i>	mum 5 e-mail can be add	<i>ded</i> Mob	ile
			eg: exam	ple@email.com	+8	
					Num	ber format Eg:

1. Click **Booking** -> **Multiple Booking** on Functional menu bar. It moves to Multiple Booking screen which can book up to 10 AWBs at a time. * Multiple Booking is not available for **SPECIALIZED DGR/BIG** (DG1/2/3, BG1/2/3), which need to input additional information in advance.

2. Click **Validate/Generate** sutton after input MAWB number, input fields will be enabled. MAWB number will be auto-generated when you click the button without MAWB number.

3. When clicking **Copy**, the input values of the previous line are filled in. **Erase** delete the whole input values in one AWB at once.

4. Able to unfold additional information window by clicking More.

5. The **Reset** button clears all values entered in the page. All booking will be sent at once when clicking **Submit** button.





4. Booking (Multiple Booking)

Му	Cargo	Booking		Schedule		Tracking	e	-AWB	Operations	Acc	ounting
Ų	SEOUL INTL CARG	O SALES O	FFICE				Tra	ck shipments	18	Track	
Bool	king Result										
1	AWB No.	Origin	Dest.	Date	Flight No.	Pieces	Weight(kg)	SCC	Product	Subscribed	Status
1	180 32121246	ICN	HAN	31 Jan 2019	KE 0679	10	200	GEN	GEN	No	QUEUED
2	180 32121250	ICN	HAN	01 Feb 2019	KE 0679	10	200	GEN	GEN	No	QUEUED
3	180 50626041	ICN	HAN	02 Feb 2019	KE 0679	10	200	GEN	GEN	No	QUEUED
4	180 50626052	ICN	HAN	03 Feb 2019	KE 0679	10	200	GEN	GEN	No	QUEUED
Mult	iple Booking								2	Download	& Print
3	AWB No. *	Origin *	Dest.*	Pieces*	Weight*	Volume	Commodity	* Shipment De	escription* SCC*	Produ	ct*
E	RROR EEB600 Eithe	r the flight c	ombinatio	n is invalid o	r the pieces,	/weight in sh	ipment level is	not matching	with that in flight le	vel.	
180	5062601		SGIN 🔻	10	200	1	× •	CONSOLIDAT		• ··· ×	Copy Erase
Sea	arch Flights KE	0679	04 F	eb 2019 🛗		< ▼ HAN	× 🔻 10	200) 1	-+	More 🛩
									I	Reset	Submit

- 1. AWBs that have been successfully booked will be listed at the top of the page.
- 2. When clicking **Download & Print** button, AWB list is displayed on a new tab. Able to print or downloaded as PDF file.
- 3. If an error occurs for some AWB, input value is not erased but is displayed together with the reason at the bottom. You can correct the error and submit again.





5. e-AWB (Sending FWB)

My Cargo	Booking	Schedule	Tracking	e-AWB	Operations	Accounting
SEOUL INTL CAP	RGO SALES OFFICE			Track shipments	180	Track
Sending FW	В					
MAWB No.*					Load from Template	List Templates
180 50625	864 Searc	sh 🚺			Search Templates	~
Martan Ala M	- detti ta fa ana etta a					
Master Air W	aybill Information					
Origin*		Destination*	Commodity*	Shipment Descripti	on*	
ICN		LAX	CONSOL	test portal		
Special Handling Co	ode (SCC) [*]	Product*	Pieces*	Weight*	Volume	Chargeable Weight
GEN		GEN	10	100	kg 0.600 cb	m 100 kg

1. Click search button after input MAWB, you can find booked information and enable to modify commodity description, piece, weight, volume, C/WT

- If C/WT is existing, that value will be applied to C/WT
- If C/WT is blank, bigger one between A/WT and V/WT will be Applied to C/WT

Shipper Information 2		Consignee Information	2
Name*		Name*	
SEOUL INTL CARGO SALES OFFICE		LOS ANGELES INTL CARGO S	ALES OFFICE
Address*		Address*	
HANULGIN		21ST STREET	
Place*	State*	Place*	State*
SEOUL	SEOUL	BROOKLYN	СА
Post Code* Count	ry Code [*] Telephone Number [*]	Post Code*	Country Code* Telephone Number*
012345 KR	× 🔻 0226562656	98765	US × - 0987654321
E-Mail		E-Mail	
koreanairsel@koreanair.com		koreanairlax@koreanair.com	

2. Input Shipper / Consignee information

Agent Informa	ation 3	Issue (Execution) Information
Agent Code	Agent Name	Issue Date
SEL3113	SEOUL INTL CARGO SALES OFFICE	
Place		Issue Place
SEL		

3. Agent information and Issue information will be auto displayed.

Charge [Declarations 4				
Currency*	Charge Code [*] Payment Type [*]		Declare Value(Custom)	Declare Value(Carriage)	Amount of Insurance
KRW	PP × 🔻 PPD	× 🔻	NVD	NCV	XXX

4. Input Charge Declarations information





5. e-AWB (Sending FWB)

SSR Details			Other Service Information
SSR Details (Max Length:65	5)	-+	OSI Details (Max Length:195)
Accounting infor	mation 1		HS Code (Harmonised Commodity Code) 1
Information	Information Identifier	- +	HS Code (Mandatory for Iran bound shipments only)

1. Input other information

Other Customs Info	rmation (OCI) 2 pes of OCI field				
OCI Fields	Supplementary Customs Info	Information Id	Customs Information Id	ISO Country Code	
Shipper Code	1731111222	SHP	Т	KR	
Consignee Code	CN1234567	CNE	Т	US	
Consignee Contact Name	AAA COMPANY	CNE	КС	US	3
Consignee Contact No.	1234567	CNE	U	US	+
				4 5	
			Save	as Template FWB Sumr	mary

Save Template]	[Load from Template]
Save Template	Load from Template List Templates
Template Name*	SEOUL INTL CARGO SALES OFFICE X
SEOUL INTL CARGO SALES OFFICE	SEOUL INTL CARGO SALES OFFICE
Hanul gil	PVG 01
Cancel Save Template	

2. Input OCI information

Other information (information ID, Customs information ID, ISO country code) will be automatically filled when input Supplementary customs info

- 3. Enable to add, delete by using '+', '-' button
- 4. You can load frequently used information from **Load from Template** such as SHPR, CNEE, OCI information on the top
- 5. Go to next step by clicking FWB summary button.





5. e-AWB (Sending FWB)

Shipment Details 1		E-Pouch Upload 2				
MAWB No. 180 55467436	Origin - Destination ICN - LAX	Name 파일 선택	Remarks		-	- [+]
Commodity CONSOL	SCC GEN) (업로드	
Product GEN	Shipment Description test portal					
Pieces Weight 10 100 kg	Volume 0.600 cbm					
Rate & Charge Summary	3		Other Charge			
Payment Type IATA Rate * PPD KRW 512	Chargeable W 300	eight IATA Charge kg 1536000	Other Charge code SC MY	Amount 39000 111000	Due Carrier -]
		FWB Processi	5 ng Status 회물 반입 상	6 태 화물 접수증	7 8 입력 보기 MAW	9 8 인쇄 제출

- 1. Check shipment information.
- 2. When you upload file through e-pouch **Upload**, it can be checked by KE counter.
- 3. Enable to check IATA rate and Chargeable weight
 - Enable to modify IATA rate in this page
 - Enable to modify Chargeable weight in input page if needed
- 4. Other Charges will be automatically displayed, you can add if needed
- 5. Navigate to FWB Processing Status screen
- 6. Enable to print Cargo receipt
- 7. You can go back to input page and modify information through **View Details** if needed.
- 8. Enable to print MAWB
- 9. Send FWB by clicking Submit button





5. e-AWB (Sending FHL)

My Cargo	Booking	Schedule	Tracking	e-AWB	Operations	Accounting
SEOUL INTL CA	RGO SALES OFFICE			Track shipments	180	Track
Sending FH	L Multipl	e FHL			Load from Templates	List Templates
Master Air V	Vaybill Information	I				
MAWB No.*						
180 50625	971 Searc	h 1				
MAWB Deta	ils					
Origin		Destination		Pieces	Weight	
ICN		PVG		10	1000	kg
Commodity Code	s	hipment Description				
CONSOL		CONSOLIDATION				
HAWB detai	ls					
HAWB No.						
SEL123456	√ View	Add Delete				

- 1. Input MAWB and click **Search** button.
- 2. Click Add to input new HAWB Details or click View

[Add]

HAWB details			
HAWB No.			
	View	Add	Delete

[View]

HAWB details				
HAWB No.				
SEL123456	~	View	Add	Delete
SEL123456				

[Delete]

HAWB details			
HAWB No.			
SEL123456	~ View	Add	Delete

KSREAN AIR CARGO

 Input HAWB details after click Add button

② Click View button to see selected HAWB

→ you can find booked information, also resend is possible after modification

③ Click **Delete** button to delete HAWB information

→ Existing HAWB will be deleted





5. e-AWB (Sending FHL)

Shipper Information 1		Consignee Inform	nation 1						
Shipper Name*		Consignee name*							
ABC company		CC Apparel							
Address*	Address*								
Gonghang dong	Yuyuan road								
Place* State*		Place*	Place*						
Kangseo Gu Seoul		Shang hai		Shang ha	i				
Post Code* Country Code*	Telephone Number*	Post Code*	Country	y Code*	Telephone Number*				
123456 KR × -	0255556666	456789	CN	× •	2162889999				
Email ID		Email ID							
ABC@gmail.com		CC@gmail.com	CC@gmail.com						
Other Service Information 2		Remarks 2							
OSI Details (Max Length:195)	-+								

- 1. Input Shipper and Consignee information.
- 2. Input the Other Service Information and remarks.

Other Customs I	nformation (OCI) 12 Typ	es of OCI fields 3		<pre>/</pre>	
OCI Fields	Supplementary Customs Info	Information Id	Customs Information Id	ISO Country Code	
Shipper Code	abc123456	SHP	Т	KR -	
Consignee Code	cc555666	CNE	Т	CN ~	
Consignee Contact Name	Abcdef	CNE	КС	CN ~	
Consignee Contact No.	216667777	CNE	U	CN ~	-+
			4	5 6	0
			Save as Temp	late FHL Monitoring Res	set Submi

3. Input OCI information

Other information (information ID, Customs information ID, ISO country code) will be automatically filled when input Supplementary customs info

4. Frequently used Shipper, Consignee, OCI information can be saved as template. You can check the saved templates through **Load from templates**.

- 5. To move to FHL monitoring screen.
- 6. This button removes all the inputted details.
- 7. To save the FHL details





5. e-AWB (Sending Multiple FHL)

My Cargo	Booking	Schedule	Tracking	e-AWB	Operations	Accounting
SEOUL INTL	CARGO SALES OFFICE			Track shipments	18	Track
Sending FHL	Multiple F	HL 1			Load from Templates	List Templates

1. If you wish to view the Multiple FHL screen, click **Multiple FHL** button in the Sending FHL screen.

My Cargo	Booking	Sche	edule	Tracking		e-AWB	Operations	Accountin
SEOUL INTL CA	RGO SALES OFFICE					Track shipmen	ts 180	Track
Multiple FHI		Single FHL			FHL Template	Download	FHL Template Guide	Excel file Upload
MAWB N	No. * Ori	gin * Destir	nation * Pie	eces * Weig	ht * Commodity *		Shipment Description *	
18 506258	364 🗸 5N	LAX	10	1000	CONSOI	CONSOLIDATIC	DN	
6	SEL123456	ICN	× 🔻 LAX	× •	5 600	SLAC	FABRICS	Details ~
	SEL456789	ICN	× 👻 LAX	× •	5 400	SLAC	ELEC PARTS 6	- + Details ~
18	 Image: A start of the start of							7
	HAWB No. *	Origin *	▼ Destin	ation *	Pieces ³ Weig	Jht SLAC	Shipment Descript	- + Details •
						8	Add MAWB No. D	elete MAWB No.
								Reset Submit

2. You can download FHL Template(excel file).

3. A PDF file of how to use the **FHL Template** is displayed in a new tap.

4. If you upload the FHL template(excel file), the contents filled in the file are automatically entered on the screen.

5. Enter the MAWB No. and click Tick button to display MAWB information.

6. You can input House details in HAWB line, also able to add/delete the line by using +, - button. (Up to 50 can be input at once)

7. Click **Details** to unfold the input field of Shipper, Consignee, OSI, Remarks.

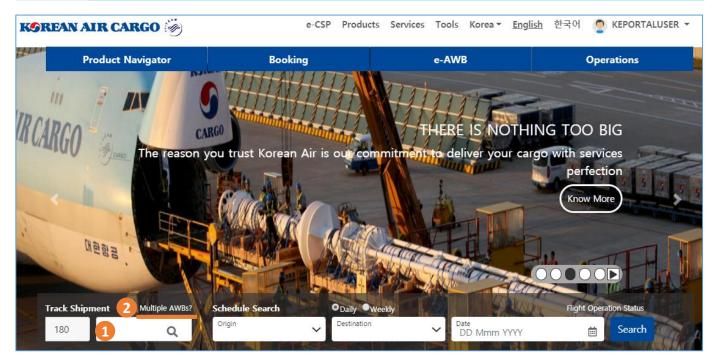
8. Able to add or delete the MAWB input line.

9. Click the **Submit** button to send all FHL data entered on the screen.





6. MAWB Tracking



- 1. Enter Master AWB number on landing page and click **Track** icon. The Master AWB Tracking screen with details will be displayed.
- 2. If you click **Multiple AWBs?**, it moves to Multiple AWB tracking screen which can track up to 5 Master AWB.

KOREAN AIR CAR	KGO 🤴		e-CSP	Products Services	Tools K	Korea • <u>English</u>	한국어	🔊 KEPORTALUSER 👻
My Cargo	Booking	Schedule	<u>Tracking</u>	e-AWB		Operati	ons	Accounting
EOUL INTL CARGO	SALES OFFICE		Master AWB Tracking	Track	shipments	180		Track
Master AWB T	Single Tracking	80 180	Airmail Tracking	Track		180 11111111	ICN - NRT eparted ICN - LAX looked JFK - ICN JFK - ICN JFK - ICN ICN - LAX	28 Jan 10:56 25 Jan 18:41 ary 25 Jan 09:23

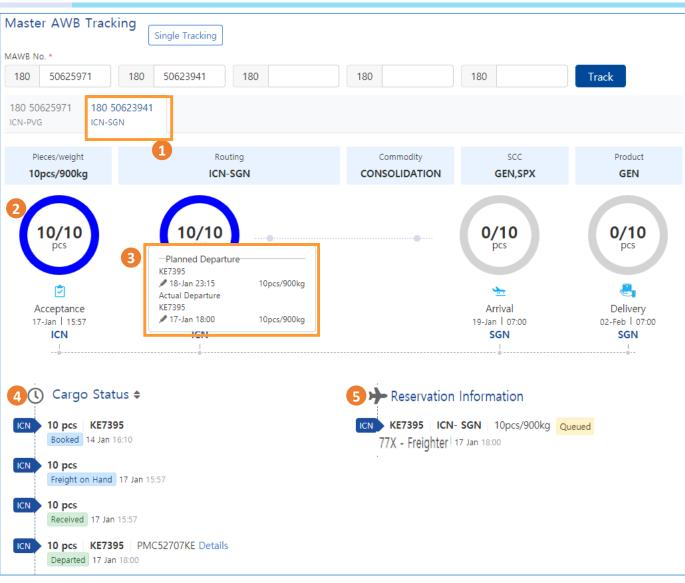
3. A logged in user can access through the **Function** menu.

4. If you are a logged in user: Tracking history of last tracked list of five Master AWBs along with details is displayed in the **Tracking History** widget. Clicking on each AWB number will take you to the cargo tracking results for that AWB.





6. MAWB Tracking

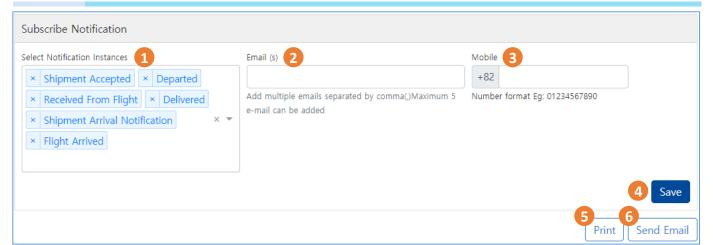


- 1. On entering several MAWBs, the details of MAWBs are displayed in different tabs in the Master AWB Tracking screen.
- 2. Tracking Diagram shows the real time tracking details such as number of pieces, date and time of occurrence and the fraction of completion for Acceptance, Departure, Arrival and Delivery stages.
- 3. If you click the numbers inside the diagram, planned and actual flights operated, date & time of occurrence and piece/weight information will be displayed.
- 4. On the **Cargo Status**, you can see all milestones of the shipment, including the milestones shown in the diagram.
- 5. On the **Reservation Information**, the operation status of booked flight is displayed





6. MAWB Tracking(Subscribe Notification)



- 1. When logged in status, able to **Subscribe Notification**. Total 6 milestones can be selected.
- 2. Up to 5 emails can be entered.
- 3. SMS is supported for Korean Region mobile number.
- 4. Upon clicking **Save** button, Notification messages will be automatically sent for each milestones.

	Master Air Waybill Tracking Result								
MAWB N Origin Destinat Pieces/V Routing Commod SCC Product Tracking	ion Veight dity 1 Time	: 10pcs/90 : : CONSOI : GEN,SP : GEN	ul) Chi Minh City) 0kg LIDATION						
No.	Airport	Flight	Date/Time	Pieces	Weight	Cargo Status	ULD Number		
1	ICN	KE 7395	14 Jan 2019 16:10	10	900kg	Booked			
						Erojaht	İ		

		RE 7393	14 Jan 2019 10.10	10	SUOKY	BOOKEd	
2	ICN		17 Jan 2019 15:57	10	900kg	Freight on Hand	
3	ICN		17 Jan 2019 15:57	10	900kg	Received	
4	ICN	KE 7395	17 Jan 2019 16:07	10	900kg	Booked	
5	ICN	KE 7395	17 Jan 2019 18:00	10	900kg	Departed	PMC52707KE
6	ICN	KE 7395	17 Jan 2019 18:51	10	900kg	Manifested	PMC52707KE

Flight Information

Airport	Flight	Origin	Destination	Pieces	Weight	Flight Status	Date/Time
ICN	KE 7395	ICN	SGN	10	900kg	Departed	17 Jan 2019 18:00
ICN	KE 7395	ICN	SGN	10	900kg	Scheduled	18 Jan 2019 22:00

- 5. When clicking the **Print** button, a summary of tracking results will appear in a new tab as above format. You can print or save as PDF file.
- 6. Click the **Send Email** button to send the summary of tracking results to up to 5 emails in the above format.



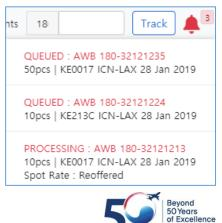


7. My Cargo

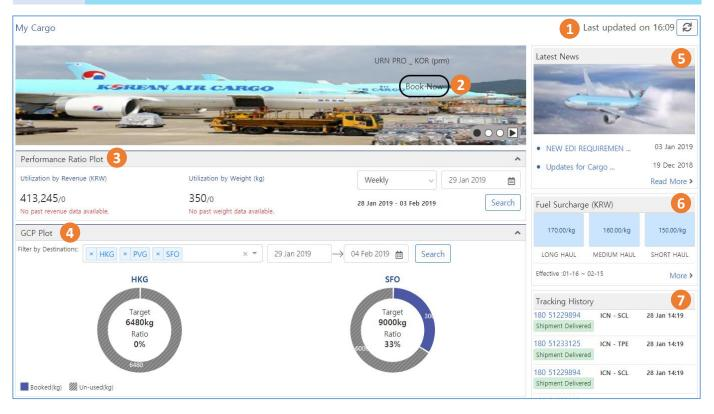
KOREAN AIR CARGO 🧒	e-CSP Products	Services Tools K	Korea ▼ <u>English</u>	한국어		RTALUSER	. Q
Product Navigator	Booking	e-	AWB	1	Profile Change My Carg Manage Favourit	Jser	
K9REAN AIR CARGO 🤴		e-CSP	Products Services	Tools Ko	rea 🔻 <u>English</u>	한국어 🤦 K	EPORTALUSER
My Cargo Booking	Schedule	Tracking	e-AWB		Operation	s	Accountir
B SEOUL INTL CARGO SALES OFFICE			Track sh	ipments 1	80	Tra	2 🖡 🛚
My Cargo					La	st updated c	on 16:53 <i>ट</i>
	CRIEAN AVE CARGO	URN_P	PRO HKG		Latest News	2	7
Performance Ratio Plot Utilization by Revenue (KRW) Ut	ilization by Weight (kg)	Weekly	✓ 29 Jan 2019	^	NEW EDI REQ Updates for Ca		03 Jan 2019 19 Dec 2018 Read More >
	50/0 o past weight data available.	28 Jan 2019 - 03 I	Feb 2019	Search	Fuel Surcharge ((KRW)	
GCP Plot				^	170.00/kg	160.00/kg	150.00/kg
Filter by Destinations: X HKG × PVG × SFO	× 👻 29 Jan 2019	9 → 04 Feb 2019 🛗	Search		LONG HAUL	MEDIUM HAUL	SHORT HAUL
НКС		SFO			Effective :01-16 ~ 02	2-15	More >
Target 6480kg		Target 9000kg	300		Tracking History 180 51229894 Shipment Delivered	ICN - SCL	28 Jan 14:19
Ratio 0% 6450		Ratio 600. 33%			180 51233125 Shipment Delivered	ICN - TPE	28 Jan 14:19
Booked(kg) 🗱 Un-used(kg)			-		180 51229894 Shipment Delivered	ICN - SCL	28 Jan 14:19
Load from Booking Templates				^	180 51225893 Shipment Delivered	ICN - TPE	28 Jan 14:19
Search Booking Template	Booking				180 51230491 Shipment Delivered	ICN - TPE	28 Jan 14:19
My Bookings				^	Favorites		
CONFIRMED : 1 QUEUED : 1 PROCESSING : 0	Filter by :	× 🔻 Today	✓ All ✓ Se	earch	Booking Guide	e	

- 1. Click **My Cargo** link in the My Account section of global navigation menu or Functional menu bar after logged in.
- If you click the red bell at the top right, Queued and Reoffered AWBs which booked on that day will be listed.





7. My Cargo



- 1. Last updated time is displayed on top right corner of page. The contents of **My Cargo** page are updated when clicking **Refresh** button or log in.
- 2. You can view the promotional booking offers. If you click **Book Now** button, it moves to the booking page with preset condition.
- 3. You can view and analyze the performance based on past bookings, revenue generated and booked weight on a weekly or monthly basis.
- 4. If you have a pre-registered allotment, you can view actual usage status for 4 destinations within 7 days at maximum.
- 5. You can view the latest news based on the profile region and branch.
- 6. Valid fuel surcharge of logged in user is displayed.
- 7. Tracking history of last tracked list of five Master AWBs along with details is displayed in the Tracking History widget. Clicking on each AWB number will take you to the cargo tracking results for that AWB.





7. My Cargo

Load from Boo	king Templa	ites					^	17061494			
Search Bookin	g Template	Shipment Booked									
M. D. Lines								180 ICN - NRT 25 Jan 18:20 03093532			
My Bookings							^	Shipment Departed			
CONFIRMED : 0	QUEUED : 3	PROCESSING : 3	3 Filter by :		× • N	ext 3 Days	All 🗸 Search	180 ICN - LAX 25 Jan 17 51060855			
AWB No.	Orgn - Dest	Flight No.	DEP Date	Pieces	C/Weight	Booking Status		Shipment Departed			
180 51368273	ICN 🔶 TPE	KE0693	29 Jan	11	350	Queued	Details	Favorites 4			
180 50818622	ICN 🧲 LAX	KE6615	30 Jan	12	90	Queued	Details	Booking Guide			
180 51447255	ICN 🧚 NRT	KE0703	30 Jan	1	170	Queued	Details	Surcharge Information			
180 11051854	ICN 🔶 LAX	KE0213	30 Jan	50	5000	Processing	Details	Customized			
180 10807403	ICN 🧲 LAX	KE0213	30 Jan	50	5000	Processing	Details⊷	Equipments More >			
180 99436035	ICN 🔶 LAX	KE0213	30 Jan	50	5000	Processing	Details				
							View All >				

- 1. Load from Booking Template lists down the saved booking template names. Upon selecting one such template, booking page with corresponding details is opened and you can create and save another booking if required.
- 2. If you click the **Booking** button without selecting a template, it will just moved to the booking page.
- 3. On **My Bookings** section, AWBs booked on today is listed as default. You can search again after change the destination(airport code), period, booking status.
- 4. If you save a favorite menu on the **Favorites** setting screen, you can see different static contents that are added on the **Favorites** widget at the bottom right of My Cargo page. Click each menu to go directly to that page.



